
DAYCARE 101



COURSE BREAKDOWN

- Module 1: Professional Daycare
- Module 2: Starting a Daycare
- Module 3: Setting Up Your Daycare
- ×

- Module 4: Daycare Policies
- Module 5: Running Your Daycare
- Module 6: Getting and Working with Clients



PROFESSIONAL DAYCARE

ABOUT PROFESSIONAL CHILD CARE

As parents continue to take on demanding jobs, their young children are in dire need of child care in their absence.

The modern family in America is divided in the following major categories:



SINGLE PARENTS



M A R R I E D P A R E N T S





There are three types of daycares found in the United States of America



H O M E -B A S E D D A Y C A R E S

Affordable

4

- Ideal for children who require extra care and attention
- Comfortable homely environment
- Ideal for parents with night shift

 Authorized and follow government protocol

DAYCARE

CENTERS

- Ideal for a larger number of children of various age groups
- Play areas, classrooms, more
- spacious
- Offer various activities for children
- Peer-to-peer interaction
- Trained staff

Idea for those looking for quick childcare services

CHILD

MINDING

CENTERS

- Caters to children at specific hours of the day
- Parents available on premises
- Affordable
- Follows safety and hygiene laws

MEETING THE NEEDS OF CHILDREN

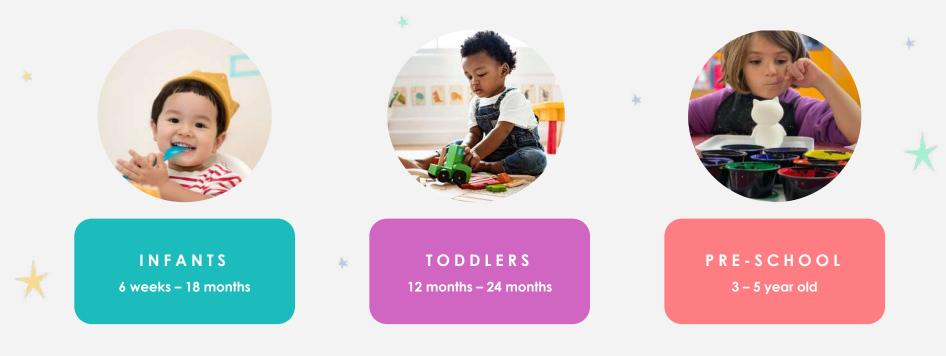
Child-care facilities need to lay special emphasis when it comes to the needs and requirements of the baby or toddler.

Parents rely on child-care facilities for fulfilment of their children's physical, emotional, intellectual, and behavioral needs.

Here is a list of things that child-care facilities need to focus on.

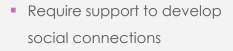


CARING AT DIFFERENT DEVELOPMENTAL STAGES

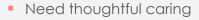




- Require constant attention and care
- Need to develop attachment with caretaker
- Must feel comfortable and safe with their caretaker
- Need assistance to deal with separation anxiety



- Need to get adjusted to playing in a group environment
- May need potty-training
- Heavily rely on entertainment and learning opportunity



PRE-

SCHOOL

- Require focus on developing social skills
- Proper learning curriculum and activities required
- Support with good behavior and habits development

A

PREPARING FOR YOUR CAREER AS A DAY-CARE OWNER

The organizations which can help guide child-care providers with learning resources are:

- National Association for the Education of Young Children (NAEYC)
- National Association for Family Child Care (NAFCC)
- American Academy of Pediatrics (PediaLink Child Care Courses)
- Smart Horizons (Child Development Associate (CDA) Credential Training and Infant/Toddler Educator Advanced Certificate Program)
- Zero to Three
- United States Environmental Protection Agency (Training, Webinars and Resources for Child Care Providers)
- Childcare Training (childcaretraining.org)
- Childcare Education Institute



STARTING A DAYCARE

DEFINING YOUR DAYCARE

In this module, you will learn the aspects you must consider before you begin investing in your dream child-care facility. These are some important factors to consider



LOCATION OF YOUR DAYCARE







Low start-up costs





Needs smaller client base



Licensing may be required

4

LOCATION OF YOUR DAYCARE



OUT-OF-HOME DAYCARE



High start-up costs



More flexibility in business operations

ess operations





Dependant on location & neighborhood



Lower marketing costs

4

TIPS FOR CHOOSING A LOCATION

- Look for a place on a prime location, like a main street.
- Consider parking space and drop-off zone.
- Opt for an existing daycare facility.
- Choose a location that can attract a good client base.
- Consider space requirements, zoning codes, building codes, and more regulations to ensure safe operations.
- Look for good natural lighting, great operational utilities and space for equipment such as cots, cribs, water fountains, baby changing tables, sinks, etc.



HOW TO START A DAYCARE?

4



ALC.

DEALING WITH MONEY MATTERS

The startup costs for a child-care facility is in the estimated range:

\$10,000 to \$95,000

This startup estimate is likely to go higher in case of additional requirements like property renovations, equipment purchase, extra expenses, etc.

BUSINESS FUNDING AVENUES



Savings and Personal Assets



Borrowing money from your friends and family

Banks and Credit Unions



Local, State & Governmentfunded programs

STATE AND PROVINCIAL DAYCARE LICENSING INFORMATION & CONTACTS

Child care licensing requirements vary from state to state.

The National Database of Child Care Licensing Regulations is available at https://childcareta.acf.hhs.gov/licensing

Child care licensing regulations includes the following:

- Size of the childcare Child-staff ratio and the number of children allowed in a class
- Supervision of children
- Safety of the premises (emergency exits, hygiene, potential dangers)
- Health factors Immunization, handwashing, diapering, and other health and safety guidelines that the daycare follows
- Nutrition of meals served to children
- Overview of training, health, and other requirements for staff working at the childcare facility





SETTING UP YOUR DAYCARE

*



SETTING UP YOUR DAYCARE



INFANTS: 6 weeks – 18 months TODDLERS: 12 – 24 months PRE-SCHOOLERS: 3 – 5 year old INFANTS: SENSORY ACTIVITIES TODDLERS: SENSORY + PLAYTIME PRES-SCHOOLERS: SENSORY + PLAYTIME + ONGROUND

à

(

R

中

B

ACTIVITY

SP

CHILDPROOFING YOUR DAYCARE

- Use baby gates to block off staircases, hallways, laundry rooms, and other off-limit sections.
- Keep furniture away from windows and use window guards.
- Baby-proof furniture using rubber bumpers.
- Don't use blinds with chords as they pose a choking hazard.
- Use baby-proof doorstops to avoid door slamming accidents.
- Cover all electric outlets and keep wires and cords out of reach of children.
- Keep the toilet seat locked and use slow-closing covers.
- Keep all hazardous items and chemicals out of reach of children.
- Secure all your heavy furniture like shelves, TV cabinet, cupboards, etc.
- Do not keep plants that may be toxic or harmful when ingested. Keep all sharp objects out of reach of children.
- Set hot water tank to a child-friendly temperature between 48 and 54 degrees Celsius.
- Keep radiator and floor heaters out of reach children.
- Test smoke & carbon monoxide detectors.



EQUIPMENT & SUPPLIES CHEKCLIST

FURNITURE SUPPLIES

- ✓ Cribs
- ✓ High Chairs
- ✓ Tables
- Chairs
- Storage System for Toys
- Tables
- Chairs
- Booster Seats
- Storage System for Toys
- Nap Mats
- Step Stools

SAFETY SUPPLIES

Locks for Cabinets

F

- First Aid Kits (1 for each classroom)
- Carbon Monoxide Detectors
- Smoke Detectors
- ✓ Fire Extinguishers
- Emergency
- Preparedness Kit
- Emergency
 Evacuation Plan



CLEANING SUPPLIES

 Multi-Purpose Cleaner (Spray)

A.

- Multi-Purpose Cleaner (Bottle)
- ✓ Hand Soap
- ✓ Hand Sanitizer
- Disinfecting Wipes
- Bathroom Cleaner (Spray)
- Paper Towels
- ✓ Cloths
- Broom and Dustpan
- Vacuum
- 🗸 Мор
 - 4



EQUIPMENT & SUPPLIES CHEKCLIST



EDUCATIONAL SUPPLIES

- Read-Aloud Books
- Devices to introduce new sounds
- Colorful blocks to match colors
- Colored Pencils
- Blank Paper
- Crayons
- Water-Based Paint
- Paint Brushes
- Coloring Pages
- Math Worksheets
- Worksheets with Words
- Lined Paper for Writing New Words

RAPLAY SUPPLIES

- Puzzles
- Board Games
- Stuffed Animals
- ✓ Dolls
- Toys Appropriate for Each Age Group
- Sports Equipment
- Chalk for Outside Playtime
- ✓ Swing Set
- ✓ Slides
- Miniature Basketball Hoop
- Playground Setup

TECHNOLOGY SUPPLIES

- 44
 - Laptop or Desktop Computer
- Printer to Print Needed Documents
- Phone to Call Parents if Needed
- Program to Track Children's Stats
- Payment Processor to Collect Payments
- Website Host and Platform
- Social Media Platforms of Choice



4



DAYCARE POLICIES

WRITING A POLICY MANUAL

Here is what your child-care policy manual should contain:

- Overview
- Educational program and practice
- Children's health and Safety
- Physical Environment
- Staffing Arrangements
- Relationships with Children
- Collaborative Partnerships with Families & Communities
- Governance and Leadership
- Acknowledgment and signature



WRITING A PARENT HANDBOOK

Here is what a parent handbook contains:

- Introduction to the child-care facility
 - Child-care vision and operational details
 - Enrollment, wait list, and withdrawing policies
 - Sign-in and pick-up regulations
 - Sample daily schedule
 - Supplies and snacks overview
 - Sick days and off days policies
 - Special classroom activity rules
 - Codes of conduct and discipline procedures
 - Health, safety and emergency protocol
 - Parent conferences and communications
 - Billing policies
 - Forms to return
 - Acknowledgment and signature

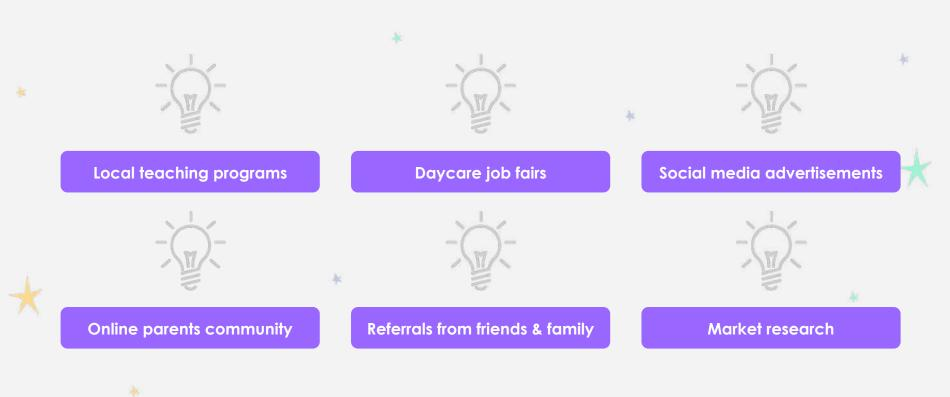




The best way to hire daycare staff is through job fairs, online ad placements, social media, word-of-mouth referrals, schools, hospitals and community centers, and other placement offices.

Once they pass Lock Conduct a Hire the Conduct the screening schedule, physical employee health and Screening Do a demo and mutually interview to pay rate, criminal Interview on class with decide a see how leaves children background phone or skilled they date of policy, checks, offer online joining are benefits, etc. them a job

HOW TO FIND GOOD STAFF?



STAFF TRAINING & MANAGEMENT

Your childcare staff should be regularly trained on:

- Supervising and ensuring safety of the children
- Organizing mealtimes throughout the day
- Encourage good hygiene practices amongst children
- Diaper-changing skills for infants and toddlers
- Building and implementing an activities curriculum to develop the cognitive and behavioral skills of children
- Workshops to train them on creating schedules, daily plans with physical activity, nap time, meals & snacks, and play time incorporated
- Connecting with children on an emotional level to help them grow and deal with behavioral problems
- Maintaining progress reports of children





RUNNING YOUR DAYCARE



PLANNING DAILY ACTIVITIES



AGE-SPECIFIC ACTIVITY IDEAS



INFANTS

6 weeks - 18 months

- Hanging Mobile
- Smiling Faces
- Mirror Games
- Singing Songs
- Texture Board
- Sponges and Water
- Ice Cubes in a Bowl
- Plush Toys
- Musical Toys
- Safe Slime



TODDLERS

12 months – 24 months

- Rainbow Rice Sensory Bin
- Tape Shape Matching Game
- Busy Board
- Bottle Bowling
 - Rainbow Alphabet Spaghetti
 - Pool Noodle Lacing
 - Play Dough
 - Mystery Box
 - Sandbox Games
 - Finger Paint



PRE-SCHOOL

3 – 5 year old

- Painting and art projects
- Science experiments
- DIY playdough/slime
- Ice cube painting
- Exercises for kids
- Indoor obstacle course
- Scavenger hunt
- Dance routines
- Story go-round
- Easy cooking lessons





Tips to improve mealtimes in daycare:

- Make mealtimes more fun by playing with different colors, textures and flavors
- Use colorful utensils and bite-sized food items in cute shapes to make them more appealing
- Encourage self-helping in children
- Make mealtimes a social activity
- Encourage sharing of food
- Play fun activities to introduce new food items
- Focus on the importance of balanced meats
- Focus on healthier food items
- Teach the importance of eating less junk food
- Encourage clean eating habits
- Serve fruits and vegetables more frequently



COMMON BEHAVIORAL PROBLEMS



à

4

ACCIDENTS & EMERGENCIES

In case of accidents and emergencies, this is the basic protocol to follow:

- Ensure you have a fully-stocked First Aid kit at the premises
- Immediately respond to the accident and see if it can be treated at the premises
- Inform the child's parent/guardian
- Call emergency services if the injuries are severe
- The supervisor or caretaker to accompany the child, if parent/guardian is unavailable
- Record and report procedures
- Conduct regular workshops to raise awareness on accidents prevention



FIRST-AID KIT CHECKLIST

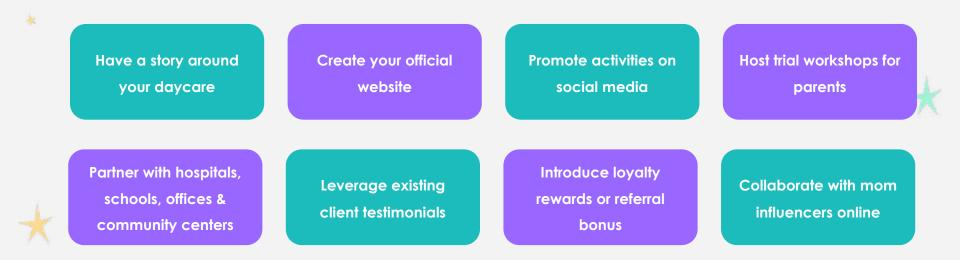
- Disposable vinyl gloves (preferably latex free)
- ✓ Scissors
- ✓ Tweezers
- ✓ Non-glass, non-mercury thermometer
- ✓ Bandage tape
- ✓ Sterile gauze pads
- ✓ Flexible roller gauze
- Triangular bandages
- ✓ Safety pins
- ✓ Small plastic or metal splints
- Sealed packages of antiseptic for cleaning
- ✓ Eye patch or dressing
- ✓ Pen/pencil and note pad
- ✓ Cold pack
- ✓ First Aid guide

- ✓ Charged cell phone
- ✓ Water
- \checkmark Liquid soap and hand sanifizer
- ✓ Tissues
- ✓ Wipes
- Individually wrapped sanitary pads to contain bleeding injuries
- Adhesive strip bandages, plastic bags for soiled cloths or gauze
- Emergency medication for children with special health care needs
- ✓ Flashlight
- 🗸 Whistle
- ✓ Battery-powered radio
- Emergency contact information for families
- Poison Control Center contact information



MARKETING YOUR DAYCARE

Implement the following marketing factics to create awareness around your daycare:



HOW TO FIND NEW CLIENTS?

Here is how you can find new clients for your daycare:

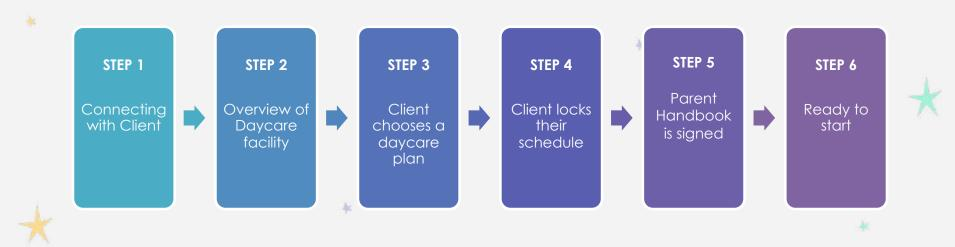
- Word of mouth Ask existing clients to refer your
- daycare to others
- Know where to go Leave out pamphlets/daycare manual at hospitals, schools, offices, salons, gyms, baby clothing stores, community centers and other areas with a high footfall of your potential clients
- Leverage the power of web Keep your daycare website and social media platforms up to date and do client-centric paid and organic marketing
- Influencer endorsements Collaborate with influencer or celebrity moms via referral bonus or discount offers
 Give them a test run Host free open-house and parent workshops to give your clients a sneak peek of your daycare's activities





4

This is how a typical daycare client enrollment process goes:



ÀC.

COMMUNICATING WITH PARENTS



- Always use warm and friendly tone of voice
- Empathetic behavior
- Make them trust your services



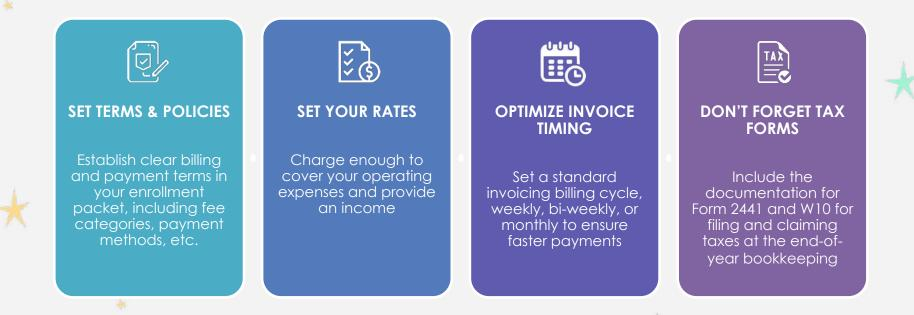
- If there are any concerns, bring them to the parent's attention immediately
- Avoid being defensive



- Hold regular meetings
- Have a Whatsapp group for updates on daycare
- Share daily/weekly progress reports

SETTING UP YOUR BILLING & INVOICES

Here's how you can streamline your daycare's billing and invoicing process to ensure better cash flow and records management:



TIPS FOR MAKING YOUR DAYCARE'S INVOICE

Provide an itemized invoice, so parents understand what they are paying. Include tuition fees, meals, special equipment, late pick up and late payment fees, and transportation fees. The invoice should be personalized for each family and include a billing date and a due date. Define in terms how fees are accrued for late pickup and late invoice payment (flat fee or percentage)

Send the invoices to everyone, including those who did not attend every day or left childcare in the middle of an invoice period.

Set up an online billing system to easily create and send invoices to each client. Establish transparency in billing and invoicing to build parent's trust and ensure steady cash flow.

https://fitsmallbusiness.com/invoice-examples-best-practices/

4

PAYMENT PROCESSING

When setting your terms and policies, determine what forms of payment you wish to accept. Your options include checks, credit and debit cards, automatic bank drafts and cash.

- Register credit or debit cards for recurring payment to automatically transfer funds to your account each billing period.
- Provide other auto-pay options such as regular bank drafts through electronic funds transfer directly to your business account.
- Provide parents with a notice of their payment status and send payment receipts by email.
- Set up a regular process to collect subsidized payments from agencies.
- Try <u>automated payment processing softwares</u> to streamline your operations and cash flow.



SETTING FEES & PRICE STRUCTURE

- Your prices should reflect the value you place on your services, and you must find a pricing structure that neither undervalues your service, nor prices you out of the local market.
- Do market research to find out what competitors are charging and what is the average market rate.
 - Decide how to charge for your service by the hour, week or month.
 - Consider pricing for both full-time and part-time enrolled child.
 - Consider discount offers or package deals for families with more than one child enrolled.
- Consider additional fees like enrollment fee, late payment fee, late pick-up fee, meals fee etc.
- Consider different pricing structures for infants, toddlers, and pre-schoolers.



WHAT YOU WILL GET WITH THIS COURSE?

- Detailed Startup Guide
- Sample business plan
- Sample grant proposal and grant application for daycare Provider
- Daycare planner (includes contact sheet, income/expense report, menu template, birthday sheet, allergy sheet, weekly schedule sheet, weekly supply sheet, upcoming dates, weekly activities, yearly goals, schedule sheet, tuition report sheet)
 Editable handbook

Editable contracts (full and part time contracts)

- Editable enrollment form/contract Editable permission to photograph form Editable Donation for daycare form
- Editable Donation for daycare for
- Editable parent survey form
- Editable welcome to daycare form
- Editable late payment notice form
- Editable accident report form

Editable termination form Editable getting to know your infant form Editable baby's daily report sheet Editable infant supply sheet Editable daily report sheet Editable weekly menu template Editable play observation sheet Editable preschool lesson plan weekly chart Editable daily schedule Editable behavior issue letter Editable personnel forms (time off for staff sheet, staff notice of schedule change, employee contract, job descriptions, staff survey, training record, phone call checklist, communication log, customer service quiz, staff emergency cards, "you have a tour" notice, measuring employee engagement form, employee counseling statement form, employee performance appraisal form)

